

HEAD LAMP LED + POSITION LED 1224V

WARNINGS FOR THE USER:

- Do not look directly into the light it may cause damage or even loss of vision.
- Install only in specialized workshops or professional services.
- · Use in open space only.
- Use in accordance to the purpose.


INSTALLATION INSTRUCTIONS:

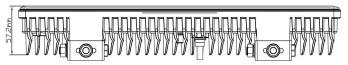
- It should be used exclusively in accordance with intended use.
- · Mount exclusively in specialized workshops.
- installation should be isolated with heat-shrink tube or alternatively with isolating tape to avoid getting which can damage electronic components. When it comes to lamp and plug, the plug should be mounted safely.
- Do not cut off tinned ends.
- Lamps must be installed only in accordance

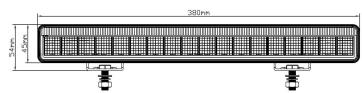


www.myKAMAR.com

PHOTO AND TECHNICAL DRAWING:







TECHNICAL SPECIFICATIONS:









MATERIAL	LED/LM QUANTITY	MOUNTING	WIRE	FUNCTION	WATT	VOLTAGE	CERTIFICATES	PACKING/ WEIGHT
» Lens: PC » Housing: AL	» 18+30 LED » 4000 LM	» screw	» 250mm	» position » driving light	» 5W » 45 W	» 12V/24V	» ECE R7 » ECE R10 » ECE R112	» cart. dim.: 405x74x105mm » weight: 1000g » 10 pcs/bulk box